How tomorrow moves



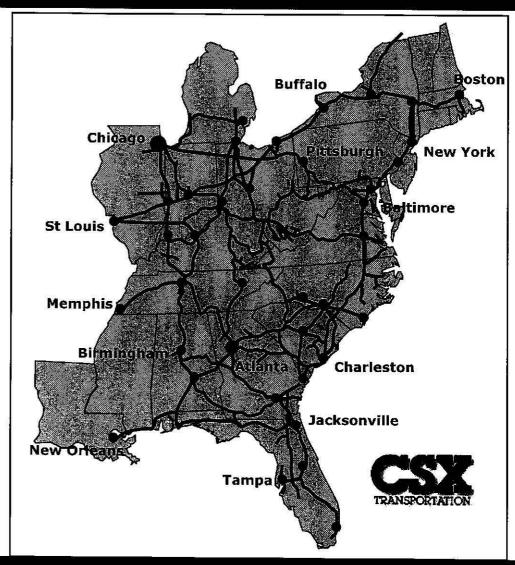


The National Gateway
Pennsylvania House of Representatives
Committee on Transportation
March 3, 2010

CSX connects the nation and the globe

CSX includes:

- 30,000 employees
- 21,000 route miles
- 1,200+ trains/day
- 5 million+ carloads
- 3,500+ locomotives
- 80,000+ freight cars
- Serves 70 ocean, lake and river ports






CSX in Pennsylvania

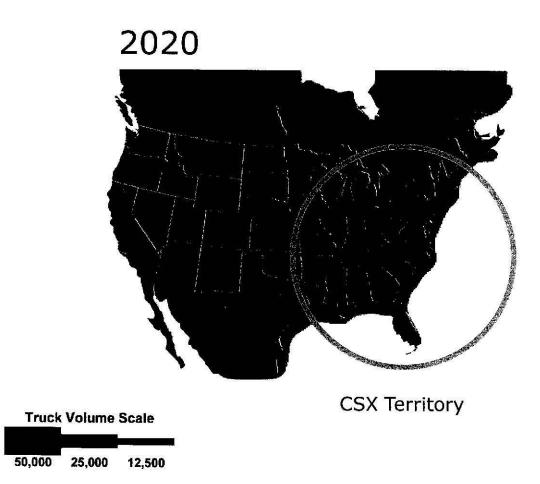
- CSX employs more than 800 PA residents with an annual payroll of approximately \$60 million in 2009
- CSX operates over and maintains 2,000 miles of track in PA
- In 2009, CSX invested more than \$50 million in the network in PA
- Major PA Yards/Facilities:
 - Greenwich Yard (Philadelphia)
 - Philadelphia and Chambersburg Intermodal Facilities
 - Automotive Distribution Center in Aston (Twin Oaks)
 - TRANSFLO Facilities Butler, Chester, Philadelphia (2) and Pittsburgh



Transportation demand is on the rise and congestion is getting worse


Today





Source: USDOT FHWA Freight Analysis Framework

CSX is working to meet these challenges

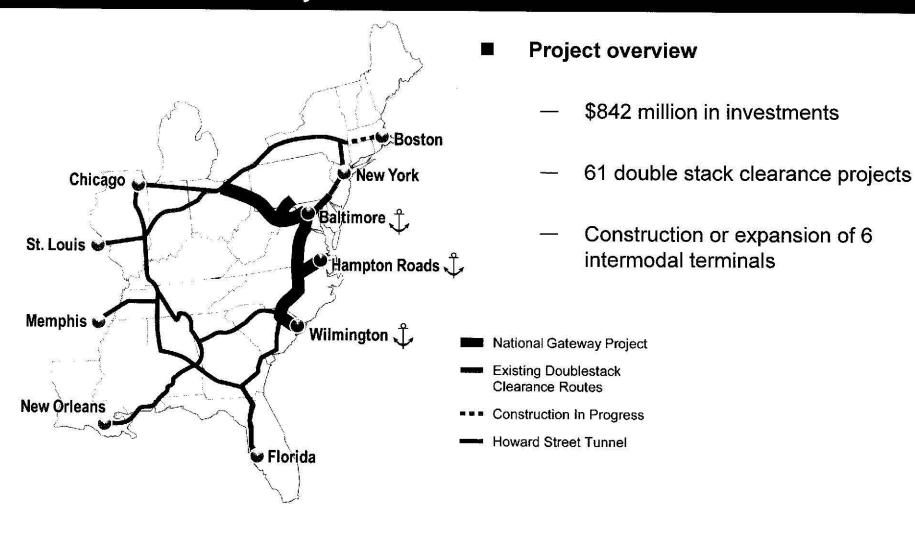


- Increased need for supply chain flexibility
 - Shifting global supply chains
 - Globalization, Panama
 Canal expansion favor
 diversification to East Coast
 ports
 - Intermodal freight transport increasingly critical to meeting nation's transportation needs
 - Combined efficiency of freight rail and flexibility of highway transportation




National Gateway overview

6




Clearance and infrastructure work needed

- Construction work varies from minor modifications to complete reconstruction of bridges, tunnels and other infrastructure
- 61 clearance projects in 6 states and the District of Columbia to achieve 20'2" clearance
 - 17 clearance projects in Pennsylvania










Pennsylvania terminals



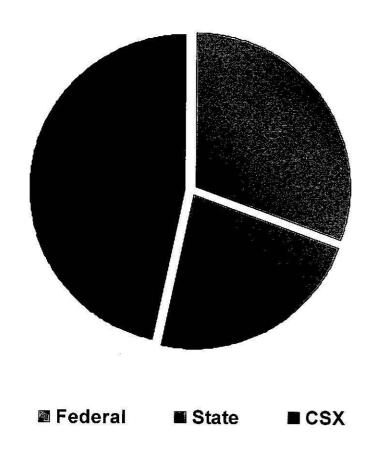
*2006 HDR/HLB Decision Economics, Inc.

Chambersburg

- Began operating in Fall 2008
- Cost of \$48M
- Provides 2500 direct & indirect jobs in Central PA over 10 years*
- Pittsburgh
 - Site search underway



National Gateway costs and funding



Federal = \$258 Million

State = \$189 Million

CSX = \$395 Million

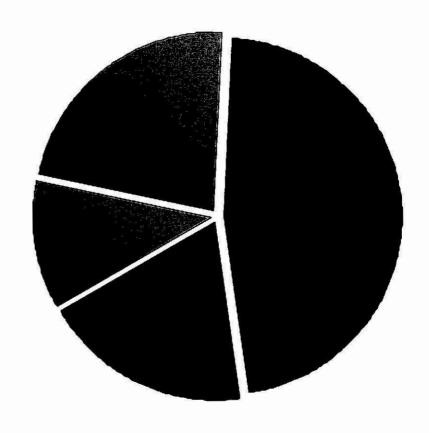
Total = \$842 Million

\$22 in public benefits for every \$1 of public funds invested*



National Gateway funding secured

- \$98 million awarded from USDOT TIGER program
- \$191 million in state funding
- \$395 million in funding from CSX
- Continuing to pursue additional federal funding sources for the remaining \$160 million



■ Federal ■ State ■ CSX ■ Remaining





National Gateway provides solutions to our nation's challenges, over \$10 billion in public benefits*

Stimulates the economy

 Over 30 years, expected to create more than 50,000 jobs, including more than 25,000 jobs in 14 economically distressed areas

Improves U.S Competitiveness

Triples the market access potential for the Ports of Baltimore, Hampton Roads and Wilmington while improving western connections over Chicago.

Provides a Sustainable Transportation Solution

- Reduces emissions estimated 20 million tons of CO₂ eliminated
- Assists states in attainment of federal clean air standards

Reduces Consumption of Oil

Contributes to U.S. energy security by saving 2 billion gallons of diesel fuel



The National Gateway is good for Pennsylvania

- Over \$1.7 billion in benefits to Pennsylvania*
 - Job Creation: The National Gateway creates nearly 10,000 jobs
 - Reduces congestion: The National Gateway removes nearly 2,500,000 trucks from Pennsylvania highways
 - Reduces greenhouse gas emissions: The National Gateway reduces CO₂
 emissions in Pennsylvania by over 2.7 million tons
 - Reduces highway maintenance costs and improves safety: The National Gateway saves over
 \$90 million in highway maintenance costs for Pennsylvania
 - Reduces overall freight shipping costs: The National Gateway saves nearly \$500 million in logistics costs





Growing list of supporters - www.nationalgateway.org





SCHNEIDER.



Hapag-Lloyd



PACER°

We take it personally

mitedbrands



kmart Forward

PACER STACKTRAIN



YANG MING







alleghenyconference

pittsburgh regional alliance

greater pittsburgh chamber of commerce





WORLD-WIDE FULL CONTAINER SERVICE

lones Falls Watershed



PRS. Pacific Rail Services





Ohlo · Kentucky · Indiana Regional Council of Governments











Ohio Soybean Council

















Appendix



Summary of Pennsylvania obstructions

#	State	Project Name	Description	City, County	Cost
1	Pennsylvania	Overhead Walkway	Replace Bridge	Corapolis	\$852,162
2	Pennsylvania	Ohio Central RR	Lower Track	McKees Rocks	\$2,751,940
3	Pennsylvania	Chartiers Creek	Bridge Modification	Pittsburgh	\$115,247
4	Pennsylvania	Smithfield Street	Lower Track	Pittsburgh	\$3,006,596
5	Pennsylvania	West End of J&L Tunnel	Remove Bridge Superstructure	Pittsburgh	\$190,869
6	Pennsylvania	J&L Tunnel	Raise/Replace Tunnel Roof Slab	Pittsburgh	\$27,589,386
7	Pennsylvania	East End of J&L Tunnel	Remove Portions of Existing Bridge	Pittsburgh	\$466,579
8	Pennsylvania	Walnut Street	Lower Track	McKeesport	\$865,813
9	Pennsylvania	Benford Tunnel	Open-Cutting of Tunnel	Confluence	\$1,099,278
10	Pennsylvania	Brook Tunnel	Total Arch Liner Replacement	Confluence	\$9,621,460

Summary of Pennsylvania obstructions (cont'd)

#	State	Project Name	Description	City, County	Cost
e ad da					
1	Pennsylvania	Shoo Fly Tunnel	Open-Cutting of Tunnel	Confluence	\$1,099,278
2	Pennsylvania	Pinkerton Tunnel	Total Arch Liner Replacement	Pinkerton	\$6,082,532
3	Pennsylvania	Church Street	Replace Bridge	Garrett	\$4,969,791
4	Pennsylvania	Blue Lick Truss	Raise Bridge Superstructure	Sand Patch	\$328,598
5	Pennsylvania	Sand Patch Tunnel	Linear Notching/Portal Caps	Sand Patch	\$5,469,385
6	Pennsylvania	Falls Cut Tunnel	Total Arch Liner Replacement	Fairhope	\$5,422,670
7	Pennsylvania	Railroad Bridge	Bridge Modification	Hyndman	\$89,804